# Standard ECMA-264


2nd Edition - December 1998

ECMA

Standardizing Information and Communication Systems

**Private Integrated Services Network** (PISN) -

Inter-Exchange Signalling Protocol -Call Priority Interruption and Call Priority Interruption Protection Supplementary Services



# Standard ECMA-264

2nd Edition - December 1998




Standardizing Information and Communication Systems

**Private Integrated Services Network** (PISN) -

Inter-Exchange Signalling Protocol -Call Priority Interruption and Call Priority Interruption Protection Supplementary Services

(QSIG-CPI(P))



### **Brief History**


This Standard is one of a series of ECMA Standards defining services and signalling protocols applicable to Private Integrated Services Networks (PISNs). The series uses ISDN concepts as developed by ITU-T and conforms to the framework of International Standards for Open Systems Interconnection as defined by ISO/IEC. It has been produced under ETSI work item DES/ECMA-00156.

This particular Standard specifies the signalling protocol for use at the Q reference point in support of the Call Priority Interruption (CPI) and Call Priority Interruption Protection (CPIP) supplementary services. The protocol defined in this Standard forms part of the PSS1 protocol (informally known as QSIG).

This Standard is based upon the practical experience of ECMA member companies and the results of their active and continuous participation in the work of ISO/IEC JTC1, ITU-T, ETSI and other international and national standardization bodies. It represents a pragmatic and widely based consensus.

There are currently no equivalent services specified by ITU-T or ETSI for public ISDN.

Compared to the 1st Edition of Standard ECMA-264 (published by ECMA in September 1997), this 2nd Edition incorporates changes to achieve complete alignment with International Standard ISO/IEC 15992:1998(E) published by ISO/IEC in December 1998.



# Table of contents

1 Scope	1
2 Conformance	1
3 References (normative)	1
4 Definitions	2
4.1 External definitions	2
4.2 Called user	3
4.3 Calling user	3
4.4 Call interruption	3
4.5 Call Priority Interruption Capability Level (CPICL)	3
4.6 Call Priority Interruption Protection Level (CPIPL)	3
4.7 Call protection	3
4.8 Established call	3
4.9 Established call user	3
4.10 Established call user's PINX	3
4.11 Forced release	3
4.12 Inter-PINX link	3
4.13 Interrupting PINX	3
4.14 Non-priority call	3
4.15 Priority call	3
	_
4.16 Protected call	3
4.16 Protected call  5 List of acronyms	4
5 List of acronyms	4
5 List of acronyms 6 Signalling protocol for the support of SS-CPI(P)	4
5 List of acronyms  6 Signalling protocol for the support of SS-CPI(P)  6.1 SS-CPI(P) description	<b>4</b> <b>4</b> 4
5 List of acronyms  6 Signalling protocol for the support of SS-CPI(P)  6.1 SS-CPI(P) description  6.2 SS-CPI(P) operational requirements	<b>4</b> <b>4</b> 4
<ul> <li>5 List of acronyms</li> <li>6 Signalling protocol for the support of SS-CPI(P)</li> <li>6.1 SS-CPI(P) description</li> <li>6.2 SS-CPI(P) operational requirements</li> <li>6.2.1 Requirements on the Originating PINX</li> </ul>	<b>4</b> 4 4
<ul> <li>5 List of acronyms</li> <li>6 Signalling protocol for the support of SS-CPI(P)</li> <li>6.1 SS-CPI(P) description</li> <li>6.2 SS-CPI(P) operational requirements</li> <li>6.2.1 Requirements on the Originating PINX</li> <li>6.2.2 Requirements on the Terminating PINX</li> </ul>	<b>4</b> 4 4
<ul> <li>5 List of acronyms</li> <li>6 Signalling protocol for the support of SS-CPI(P)</li> <li>6.1 SS-CPI(P) description</li> <li>6.2 SS-CPI(P) operational requirements</li> <li>6.2.1 Requirements on the Originating PINX</li> <li>6.2.2 Requirements on the Terminating PINX</li> <li>6.2.3 Requirements on a Transit PINX</li> </ul>	4 4 4 4 4
5 List of acronyms  6 Signalling protocol for the support of SS-CPI(P)  6.1 SS-CPI(P) description  6.2 SS-CPI(P) operational requirements  6.2.1 Requirements on the Originating PINX  6.2.2 Requirements on the Terminating PINX  6.2.3 Requirements on a Transit PINX  6.2.4 Requirements on the Interrupting PINX	4 4 4 4 4 4
<ul> <li>5 List of acronyms</li> <li>6 Signalling protocol for the support of SS-CPI(P)</li> <li>6.1 SS-CPI(P) description</li> <li>6.2 SS-CPI(P) operational requirements</li> <li>6.2.1 Requirements on the Originating PINX</li> <li>6.2.2 Requirements on the Terminating PINX</li> <li>6.2.3 Requirements on a Transit PINX</li> <li>6.2.4 Requirements on the Interrupting PINX</li> <li>6.2.5 Requirements on the Established call user's PINX</li> </ul>	4 4 4 4 4 4 5
<ul> <li>5 List of acronyms</li> <li>6 Signalling protocol for the support of SS-CPI(P)</li> <li>6.1 SS-CPI(P) description</li> <li>6.2 SS-CPI(P) operational requirements</li> <li>6.2.1 Requirements on the Originating PINX</li> <li>6.2.2 Requirements on the Terminating PINX</li> <li>6.2.3 Requirements on a Transit PINX</li> <li>6.2.4 Requirements on the Interrupting PINX</li> <li>6.2.5 Requirements on the Established call user's PINX</li> <li>6.3 SS-CPI(P) coding requirements</li> </ul>	4 4 4 4 4 4 5 5
<ul> <li>5 List of acronyms</li> <li>6 Signalling protocol for the support of SS-CPI(P)</li> <li>6.1 SS-CPI(P) description</li> <li>6.2 SS-CPI(P) operational requirements</li> <li>6.2.1 Requirements on the Originating PINX</li> <li>6.2.2 Requirements on the Terminating PINX</li> <li>6.2.3 Requirements on a Transit PINX</li> <li>6.2.4 Requirements on the Interrupting PINX</li> <li>6.2.5 Requirements on the Established call user's PINX</li> <li>6.3 SS-CPI(P) coding requirements</li> <li>6.3.1 Operations</li> </ul>	4 4 4 4 4 4 5 5
5 List of acronyms  6 Signalling protocol for the support of SS-CPI(P)  6.1 SS-CPI(P) description  6.2 SS-CPI(P) operational requirements  6.2.1 Requirements on the Originating PINX  6.2.2 Requirements on the Terminating PINX  6.2.3 Requirements on a Transit PINX  6.2.4 Requirements on the Interrupting PINX  6.2.5 Requirements on the Established call user's PINX  6.3 SS-CPI(P) coding requirements  6.3.1 Operations  6.3.2 Notifications	4 4 4 4 4 4 5 5
<ul> <li>5 List of acronyms</li> <li>6 Signalling protocol for the support of SS-CPI(P)</li> <li>6.1 SS-CPI(P) description</li> <li>6.2 SS-CPI(P) operational requirements</li> <li>6.2.1 Requirements on the Originating PINX</li> <li>6.2.2 Requirements on the Terminating PINX</li> <li>6.2.3 Requirements on a Transit PINX</li> <li>6.2.4 Requirements on the Interrupting PINX</li> <li>6.2.5 Requirements on the Established call user's PINX</li> <li>6.3 SS-CPI(P) coding requirements</li> <li>6.3.1 Operations</li> <li>6.3.2 Notifications</li> <li>6.3.3 Information elements</li> </ul>	4 4 4 4 4 4 5 5 6 6
5 List of acronyms  6 Signalling protocol for the support of SS-CPI(P)  6.1 SS-CPI(P) description  6.2 SS-CPI(P) operational requirements  6.2.1 Requirements on the Originating PINX  6.2.2 Requirements on the Terminating PINX  6.2.3 Requirements on a Transit PINX  6.2.4 Requirements on the Interrupting PINX  6.2.5 Requirements on the Established call user's PINX  6.3 SS-CPI(P) coding requirements  6.3.1 Operations  6.3.2 Notifications  6.3.3 Information elements  6.3.4 Messages	4 4 4 4 4 4 5 5 6 6
5 List of acronyms  6 Signalling protocol for the support of SS-CPI(P)  6.1 SS-CPI(P) description  6.2 SS-CPI(P) operational requirements  6.2.1 Requirements on the Originating PINX  6.2.2 Requirements on the Terminating PINX  6.2.3 Requirements on a Transit PINX  6.2.4 Requirements on the Interrupting PINX  6.2.5 Requirements on the Established call user's PINX  6.3 SS-CPI(P) coding requirements  6.3.1 Operations  6.3.2 Notifications  6.3.3 Information elements  6.3.4 Messages  6.4 SS-CPI state definitions	4 4 4 4 4 4 5 5 5 6 6 6

6.5 SS-CPIP state definitions	7
6.5.1 States at the Originating PINX	7
6.5.2 States at the Transit PINX	7
6.5.3 States at the Terminating PINX	7
6.6 SS-CPI signalling procedures for activation, deactivation and registration	7
6.7 SS-CPIP signalling procedures for activation, deactivation and registration	7
6.8 SS-CPI signalling procedures for invocation and operation	8
6.8.1 Actions at the Originating PINX	8
6.8.2 Actions at a Transit PINX	8
6.8.3 Actions at the Interrupting PINX	9
6.8.4 Actions at the Terminating PINX	10
6.8.5 Actions at the Established call user's PINX	10
6.9 SS-CPIP signalling procedures for invocation and operation	10
6.9.1 Actions at the Originating PINX	10
6.9.2 Actions at a Transit PINX	11
6.9.3 Actions at the Terminating PINX	11
6.10 SS-CPI impact of interworking with public ISDNs	12
6.11 SS-CPIP impact of interworking with public ISDNs	12
6.12 SS-CPI impact of interworking with non-ISDNs	12
6.13 SS-CPIP impact of interworking with non-ISDNs	12
6.14 Protocol interactions between SS-CPI(P) and other supplementary services and ANFs	12
6.14.1 Interaction with Calling Name Identification Presentation (SS-CNIP)	13
6.14.2 Interaction with Connected Name Identification Presentation (SS-CONP)	13
6.14.3 Interaction with Completion of Call to Busy Subscriber (SS-CCBS)	13
6.14.4 Interaction with Completion of Call on No Reply (SS-CCNR)	13
6.14.5 Interaction with Call Transfer (SS-CT)	13
6.14.6 Interaction with Call Forwarding Unconditional (SS-CFU)	13
6.14.7 Interaction with Call Forwarding Busy (SS-CFB)	13
6.14.8 Interaction with Call Forwarding No Reply (SS-CFNR)	13
6.14.9 Interaction with Call Deflection (SS-CD)	13
6.14.10 Interaction with Path Replacement (ANF-PR)	13
6.14.11 Interaction with Call Offer (SS-CO)	14
6.14.12 Interaction with Call Intrusion (SS-CI)	14
6.14.13 Interaction with Do not Disturb (SS-DND)	14
6.14.14 Interaction with Do not Disturb Override (SS-DNDO)	14
6.14.15 Interaction with Advice of Charge (SS-AOC)	14
6.14.16 Interaction with Recall (SS-RE)	14
6.14.17 Interaction with Call Interception (ANF-CINT)	14
6.14.18 Interaction with Transit Counter (ANF-TC)	14
6.14.19 Interaction with Cordless Terminal Location Registration (SS-CTLR)	14
6.14.20 Interaction with Cordless Terminal Incoming Call (ANF-CTMI)	14
6.14.21 Interaction with Cordless Terminal Outgoing Call (ANF-CTMO)	15
6.14.22 Interaction with Cordless Terminal Authentication of a CTM user (SS-CTAT)	15
6.14.23 Interaction with Cordless Terminal Authentication of a PISN (SS-CTAN)	15

6.14.24 Interaction with Message Waiting Indication (SS-MWI)	15
6.14.25 Interaction with Common Information (ANF-CMN)	15
6.15 SS-CPI parameter values (timers)	15
6.15.1 Timer T1	15
Annex A - Protocol Implementation Conformance Statement (PICS) Proforma	17
Annex B - Examples of message sequences	25
Annex C - Specification and Description Language (SDL) representation of procedures	31

.

### 1 Scope

This ECMA Standard specifies the signalling protocol for the support of the Call priority interruption (SS-CPI) and Call Priority Interruption Protection (SS-CPIP) supplementary services at the Q reference point between Private Integrated Services Network eXchanges (PINXs) connected together within a Private Integrated Services Network (PISN).

NOTE 1

This edition of this Standard does not apply to calls using the circuit-mode multiple rate bearer service.

SS-CPI allows a call request for a priority call to proceed successfully in the case that there is no user information channel available. This is accomplished by force releasing an established call of lower priority.

SS-CPIP allows for the protection of calls against interruption from priority calls.

The Q reference point is defined in ECMA-133.

Service specifications are produced in three stages and according to the method specified in ETS 300 387. This ECMA Standard contains the stage 3 specification for the Q reference point and satisfies the requirements identified by the stage 1 and stage 2 specifications in ECMA-263.

The signalling protocol for SS-CPI(P) operates on top of the signalling protocol for basic circuit switched call control, as specified in ECMA-143, and uses certain aspects of the generic procedures for the control of supplementary services specified in ECMA-165.

This Standard also specifies additional signalling protocol requirements for the support of interactions at the Q reference point between SS-CPI(P) and other supplementary services and ANFs.

NOTE 2

Additional interactions that have no impact on the signalling protocol at the Q reference point can be found in the relevant stage 1 specifications.

This ECMA Standard is applicable to PINXs that can interconnect to form a PISN.

#### 2 Conformance

In order to conform to this Standard, a PINX shall satisfy the requirements identified in the Protocol Implementation Conformance Statement (PICS) proforma in annex A.

Conformance to this Standard includes conforming to those clauses that specify protocol interactions between SS-CPI(P) and other supplementary services and ANFs for which signalling protocols at the Q reference point are supported in accordance with the stage 3 standards concerned.

### 3 References (normative)

The following standards contain provisions which, through reference in this text, constitute provisions of this Standard. All standards are subject to revision, and parties to agreements based on this Standard are encouraged to investigate the possibility of applying the most recent editions of the standards indicated below.

In the case of references to ECMA Standards that are aligned with ISO/IEC International Standards, the number of the appropriate ISO/IEC International Standard is given in brackets after the ECMA reference.

ECMA-133	Private Integrated Services Network - Reference Configuration for PISN Exchanges (PINX	.)
	(International Standard ISO/IEC 11579-1)	

Private Integrated Services Network - Circuit-mode 64 kbit/s Bearer Services - Service Description, Functional Capabilities and Information Flows (International Standard ISO/IEC 11574)

ECMA-143 Private Integrated Services Network - Circuit-mode Bearer Services - Inter-Exchange Signalling Procedures and Protocol (International Standard ISO/IEC 11572)

ECMA-165	Private Integrated Services Network - Generic Functional Protocol for the Support of Supplementary Services - Inter-Exchange Signalling Procedures and Protocol (International Standard ISO/IEC 11582)
ECMA-174	Private Integrated Services Network - Inter-Exchange Signalling Protocol - Call Diversion Supplementary Services (International Standard ISO/IEC 13873)
ECMA-176	Private Integrated Services Network - Inter-Exchange Signalling Protocol - Path Replacement Additional Network Feature (International Standard ISO/IEC 13874)
ECMA-178	Private Integrated Services Network - Inter-Exchange Signalling Protocol - Call Transfer Supplementary Services (International Standard ISO/IEC 13869)
ECMA-215	Private Integrated Services Network - Cordless Terminal Mobility (CTM) - Inter-Exchange Signalling Protocol - Cordless Terminal Incoming Call Additional Network Feature
ECMA-221	Private Integrated Services Network - Inter-Exchange Signalling Protocol - Call Interception Additional Network Feature (International Standard ISO/IEC 15054)
ECMA-263	Private Integrated Services Network - Specification, Functional Model and Information Flows - Call Priority Interruption and Call Priority Interruption Protection Supplementary Services (International Standard ISO/IEC 15991)
ETS 300 387	Private Telecommunication Network (PTN); Method for the specification of basic and supplementary services (1994)
ITU-T Rec. I.112	Vocabulary of terms for ISDNs (1993)
ITU-T Rec. I.210	Principles of telecommunication services supported by an ISDN and the means to describe them (1993)
ITU-T Rec. Q.950	Digital Subscriber Signalling System No. 1 (DSS 1) - Supplementary services protocols, structure and general principles (1993)
ITU-T Rec. Z.100	Specification and description language (1993)

# 4 Definitions

For the purposes of this Standard, the following definitions apply.

# 4.1 External definitions

This ECMA Standard uses the following terms defined in other documents:

_	Adjacent PINX	(ECMA-165)
_	Application Protocol Data Unit (APDU)	(ECMA-165)
_	Basic Service	(ITU-T Rec. I.210)
_	Call, Basic Call	(ECMA-165)
_	Coordination Function	(ECMA-165)
_	Notification	(ECMA-165)
_	Originating PINX	(ECMA-143)
_	Preceding PINX	(ECMA-143)
_	Private Integrated Services Network (PISN)	(ECMA-133)
_	Private Integrated Services Network Exchange (PINX)	(ECMA-133)
_	Signalling	(ITU-T Rec. I.112)
_	Subsequent PINX	(ECMA-143)
_	Supplementary Service	(ITU-T Rec. I.210)
_	Terminating PINX	(ECMA-143)

- Transit PINX (ECMA-143)

- User (ECMA-142)

### 4.2 Called user

The user that receives a request to accept an incoming call and who may request SS-CPIP.

### 4.3 Calling user

The user that originates a call attempt and who may request SS-CPI and/or SS-CPIP.

#### 4.4 Call interruption

An invocation procedure of SS-CPI whereby the calling user indicates that a "priority call" is to be made.

### 4.5 Call Priority Interruption Capability Level (CPICL)

A parameter indicating the priority of a call.

### 4.6 Call Priority Interruption Protection Level (CPIPL)

A parameter indicating a level of protection of a call against interruption from other calls.

### 4.7 Call protection

An invocation procedure of SS-CPIP whereby the calling user or the called user indicates that a call is to be protected.

#### 4.8 Established call

The active call that is selected for interruption.

### 4.9 Established call user

A user in the established call.

### 4.10 Established call user's PINX

The PINX serving one of the users in the established call.

### 4.11 Forced release

The release of the established call during interruption.

### 4.12 Inter-PINX link

The totality of a signalling channel and a number of user information channels at the Q reference point.

### 4.13 Interrupting PINX

The PINX that selects an established call for interruption.

NOTE 3

The Originating PINX or any Transit PINX involved in a call may also be an Interrupting PINX.

## 4.14 Non-priority call

A call that has not been assigned a CPICL value.

### 4.15 Priority call

A call that has a CPICL value greater than zero.

NOTE 4

A priority call may also be a protected call.

### 4.16 Protected call

A call that has a CPIPL value greater than zero.

NOTE 5

A protected call may also be a priority call.

### 5 List of acronyms

ANF Additional Network Feature
APDU Application Protocol Data Unit
ASN.1 Abstract Syntax Notation no. 1

CPICL Call Priority Interruption Capability Level
CPIPL Call Priority Interruption Protection Level
ISDN Integrated Services Digital Network

NFE Network Facility Extension

PICS Protocol Implementation Conformance Statement PINX Private Integrated Services Network eXchange

PISN Private Integrated Services Network
SDL Specification and Description Language

SS-CPI Call Priority Interruption Supplementary Service

SS-CPIP Call Priority Interruption Protection Supplementary Service

### 6 Signalling protocol for the support of SS-CPI(P)

### 6.1 SS-CPI(P) description

SS-CPI is a supplementary service that allows a call request for a priority call to proceed successfully in the case that there is no user information channel available. SS-CPI may be invoked by the calling user.

SS-CPIP is a supplementary service that allows for the protection of calls against interruption. SS-CPIP may be invoked by either the calling user or the called user.

A priority interruption only occurs if the call originating from the calling user has a higher Call Priority Interruption Capability Level (CPICL) than the Call Priority Interruption Protection Level (CPIPL) of at least one of the established calls on the selected inter-PINX link.

SS-CPI(P) is applicable to all circuit mode basic services defined in ECMA-142.

### **6.2** SS-CPI(P) operational requirements

#### 6.2.1 Requirements on the Originating PINX

Call establishment procedures for the outgoing side of an inter-PINX link and call release procedures, as specified in ECMA-143, shall apply.

Generic procedures for the call-related control of supplementary services, as specified in ECMA-165 for an End PINX, shall apply.

### 6.2.2 Requirements on the Terminating PINX

Call establishment procedures for the incoming side of an inter-PINX link and call release procedures, as specified in ECMA-143, shall apply.

For the support of SS-CPIP, generic procedures for the call-related control of supplementary services, as specified in ECMA-165 for an End PINX, shall apply.

### 6.2.3 Requirements on a Transit PINX

Basic call procedures, as specified in ECMA-143 for a Transit PINX, shall apply.

Generic procedures for the call-related control of supplementary services, as specified in ECMA-165 for a Transit PINX, shall apply. In addition, for the support of SS-CPI, the generic procedures for notification, as specified in ECMA-165 shall apply.

### 6.2.4 Requirements on the Interrupting PINX

Call establishment procedures for the outgoing side of an inter-PINX link and call release procedures, as specified in ECMA-143, shall apply.

Generic procedures for the call-related control of supplementary services, as specified in ECMA-165 for both an End PINX and a Transit PINX, shall apply. In addition, the generic procedures for notification, as specified in ECMA-165 shall apply.

### 6.2.5 Requirements on the Established call user's PINX

Generic procedures for notification, as specified in ECMA-165 for a Receiving End PINX, shall apply.

### 6.3 SS-CPI(P) coding requirements

#### 6.3.1 Operations

The operations defined in Abstract Syntax Notation number 1 (ASN.1) in table 1 shall apply.

Table 1 - Operations in support of SS-CPI(P)

Call-Interruption-Operations

{iso (1) standard (0) pss1-call-interruption (15992) call-interruption-operations (0) }

**DEFINITIONS EXPLICIT TAGS::=** 

**BEGIN** 

IMPORTS OPERATION FROM Remote-Operation-Notation

{joint-iso-ccitt (2) remote-operations (4) notation (0)}

Extension FROM Manufacturer-specific-service-extension-definition

{iso (1) standard (0) pss1-generic-procedures (11582) msi-definition (0)};

-- The following operations are defined:

CallInterruptionRequest ::= OPERATION

ARGUMENT CPIRequestArg

CallProtectionRequest ::= OPERATION

ARGUMENT CPIPRequestArg

-- The following arguments are defined:

CPIRequestArg ::= SEQUENCE{

cpiCapabilityLevel CPICapabilityLevel,

argumentExtension CHOICE{

extension [1] IMPLICIT Extension, sequenceOfExtn [2] IMPLICIT SEQUENCE OF

Extension) OPTIONAL)

CPIPRequestArg ::= SEQUENCE{

cpiProtectionLevel CPIProtectionLevel

argumentExtension CHOICE{

extension [1] IMPLICIT Extension, sequenceOfExtn [2] IMPLICIT SEQUENCE OF Extension} OPTIONAL}

CPICapabilityLevel ::= ENUMERATED{

interruptionLowPriority (1), interruptionMediumPriority (2), interruptionHighPriority (3)}

CPIProtectionLevel ::= ENUMERATED{

noProtection (0), lowProtection (1), mediumProtection (2), totalProtection (3)}

callInterruptionRequest CallInterruptionRequest ::= 87 callProtectionRequest CallProtectionRequest ::= 88

END -- of Call-Interruption-Operations

#### 6.3.2 Notifications

The following notifications, defined in Abstract Syntax Notation number 1 (ASN.1) in table 2 shall apply.

Table 2 - Notifications in support of SS-CPI(P)

Call-Interruption-Notifications

{iso (1) standard (0) pss1-call-interruption (15992) call-interruption-notifications (1) }

**DEFINITIONS** 

BEGIN

IMPORTS NOTIFICATION FROM Notification-Data-Structure

::=

{iso (1) standard (0) pss1-generic-procedures (11582) notification-data-structure (7)};

-- The following notifications are defined:

InterruptionIsImpending ::= NOTIFICATION

ARGUMENT NULL

InterruptionTerminated ::= NOTIFICATION

ARGUMENT NULL

InterruptionForcedRelease ::= NOTIFICATION

ARGUMENT NULL

interruptionIsImpending interruptionTerminated interruptionForcedRelease

InterruptionIsImpending ::= 2008 InterruptionTerminated ::= 2009 InterruptionForcedRelease ::= 2010

END --of Call-Interruption-Notifications

### **6.3.3** Information elements

### 6.3.3.1 Facility information element

The operations defined above shall be coded in the Facility information element in accordance with ECMA-165.

When conveying an APDU of operation callInterruptionRequest or operation callProtectionRequest the NFE shall be included and shall contain value anyTypeOfPINX.

When conveying the invoke APDU of operation callInterruptionRequest or operation callProtectionRequest the Interpretation APDU shall be included and shall contain value discardAnyUnrecognisedInvokePdu.

### 6.3.3.2 Notification indicator information element

The notifications defined above shall be coded in the Notification indicator information element in accordance with ECMA-165.

#### 6.3.3.3 Other information elements

Any other information elements (e.g., Progress indicator) shall be coded in accordance with the rules of ECMA-143.

#### 6.3.4 Messages

Messages used for call establishment and release shall be as specified in ECMA-143.

The Facility information element and the Notification indicator information element shall be conveyed in the messages as specified in clause 10 of ECMA-165.

#### 6.4 SS-CPI state definitions

### 6.4.1 States at the Originating PINX

The procedures for the Originating PINX are written in terms of the following conceptual states existing within the SS-CPI Supplementary Service Control entity in that PINX in association with a particular call.

#### 6.4.1.1 State CPI-Idle

SS-CPI is not operating.

#### 6.4.2 States at the Transit PINX

The procedures for the Transit PINX are written in terms of the following conceptual states existing within the SS-CPI Supplementary Service Control functional entity in that PINX in association with a particular call.

#### 6.4.2.1 State CPI-Idle

SS-CPI is not operating.

### 6.4.3 States at the Interrupting PINX

The procedures for the Interrupting PINX are written in terms of the following conceptual states existing within the SS-CPI Supplementary Service Control functional entity in that PINX in association with a particular call.

#### 6.4.3.1 State CPI-Idle

SS-CPI is not operating.

### 6.4.3.2 State CPI-Impending

Following invocation of call interruption, the Interrupting PINX has notified an impending interruption to the users in the established call and is waiting for the end of the impending phase before starting interruption.

### 6.4.3.3 State CPI-Releasing

The Interrupting PINX has forced released the established call and is waiting for completion of the clearing process.

### 6.5 SS-CPIP state definitions

### 6.5.1 States at the Originating PINX

The procedures for the Originating PINX are written in terms of the following conceptual states existing within the SS-CPIP Supplementary Service Control entity in that PINX in association with a particular call.

#### 6.5.1.1 State CPIP-Idle

SS-CPIP is not operating.

#### 6.5.2 States at the Transit PINX

The procedures for the Transit PINX are written in terms of the following conceptual states existing within the SS-CPIP Supplementary Service Control functional entity in that PINX in association with a particular call.

#### 6.5.2.1 State CPIP-Idle

SS-CPIP is not operating.

#### 6.5.3 States at the Terminating PINX

The procedures for the Terminating PINX are written in terms of the following conceptual states existing within the SS-CPIP Supplementary Service Control functional entity in that PINX in association with a particular call.

### 6.5.3.1 State CPIP-Idle

SS-CPIP is not operating.

### 6.6 SS-CPI signalling procedures for activation, deactivation and registration

Not applicable.

## 6.7 SS-CPIP signalling procedures for activation, deactivation and registration

Not applicable.

### 6.8 SS-CPI signalling procedures for invocation and operation

Annex B contains some examples of message sequences.

NOTE 6

SS-CPI may be invoked by the calling user to identify a call attempt as being a "priority call", and to give it the capability to interrupt other calls as a means of obtaining the resources needed for successful call establishment.

Calls with an associated Call Priority Interruption Capability Level (CPICL) in which the CPICL value is greater than 0 are known as "priority calls". Priority calls have the capability to interrupt other calls, both protected and non-protected; with the exception of calls having "total protection" (CPIPL=3).

Priority calls may also be protected calls if SS-CPIP was invoked at the same time as SS-CPI.

### 6.8.1 Actions at the Originating PINX

### 6.8.1.1 Procedure for invocation of SS-CPI

For a given call, the Originating PINX may invoke SS-CPI using the procedures specified below.

The SDL representation of procedures at the Originating PINX is shown in C.1 of annex C.

### 6.8.1.1.1 Normal procedures

To invoke SS-CPI, the Originating PINX shall send a callInterruptionRequest invoke APDU, and re-enter state CPI-Idle. The APDU shall be sent in the SETUP message that establishes the call. The argument of the invoke operation shall convey the CPICL of the calling user.

NOTE 7

The method by which the value of the CPICL is assigned is outside the scope of this Standard.

### 6.8.1.1.2 Exceptional procedures

If the basic call fails for reasons other than those covered in 6.8.1.2 below (e.g., on calling user release, call failure, etc.), SS-CPI shall terminate, and state CPI-Idle shall be entered.

#### 6.8.1.2 Procedure for operation of SS-CPI

While attempting to establish a new call in accordance with the procedures of ECMA-143, the inter-PINX link to the Subsequent PINX may be found to be congested (i.e., no B-channel available).

### 6.8.1.2.1 Normal procedures

If the calling user invoked SS-CPI, the Originating PINX shall not reject the calling user's call request, but shall check whether call interruption is possible. It shall do this by behaving as an Interrupting PINX, as specified in 6.8.3.1 below. On completion of these procedures the behaviour of the PINX shall revert to that of an Originating PINX.

## 6.8.1.2.2 Exceptional procedures

The exceptional procedures of an Interrupting PINX, as specified in 6.8.3.2 below, shall apply; with the modification that where "Preceding PINX" is referred to, this shall be interpreted to mean "calling user".

On completion of those procedures the behaviour of the PINX shall revert to that of an Originating PINX.

#### 6.8.2 Actions at a Transit PINX

The SDL representation of procedures at the Transit PINX is shown in C.2 of annex C.

### 6.8.2.1 Normal procedures

While processing, in accordance with the procedures of ECMA-143, an incoming SETUP message containing a callInterruptionRequest invoke APDU, the Transit PINX may determine that the inter-PINX link to the Subsequent PINX is congested (i.e., no B-channels are available). In this case the Transit PINX shall not release the call in the direction of the Preceding PINX, but shall behave as an Interrupting PINX, as specified in 6.8.3.1 below. On completion of these procedures the behaviour of the PINX shall revert to that of a Transit PINX.

### 6.8.2.2 Exceptional procedures

While processing, in accordance with the procedures of ECMA-143, an incoming SETUP message containing a callInterruptionRequest invoke APDU, the Transit PINX may determine that the inter-PINX link to the Subsequent PINX is not congested (i.e., B-channels are available). In this case the call shall proceed in accordance with the procedures of ECMA-143 and ECMA-165. The callInterruptionRequest invoke APDU shall be passed on to the Subsequent PINX.

### 6.8.3 Actions at the Interrupting PINX

The SDL representation of procedures at the Interrupting PINX is shown in C.3 of annex C.

#### **6.8.3.1** Normal procedures

The Interrupting PINX shall check whether call interruption is possible. It shall do this by comparing the CPICL value of the priority call with the CPIPL values of established calls on the congested inter-PINX link. If an established call is found with a CPIPL value lower than the CPICL value of the priority call, and provided there are no other reasons for denying interruption (e.g., because the established call is already being interrupted), this call shall be considered interruptible. If the Interrupting PINX has no knowledge of the CPIPL for a particular established call, the call shall be treated as if it has no protection (i.e., CPIPL value equal to zero). If more than one call is interruptible, the Interrupting PINX shall select the call with the lowest CPIPL value. If more than one call has the same lowest CPIPL, the method used to select the call to be interrupted from this group of calls shall be implementation dependent.

#### NOTE 8

Interruption of calls in the establishment phase (i.e., calls that have not yet reached the Active state) is outside the scope of this Standard. It is an implementation specific matter that is part of the checking for available resources and selection of a call for interruption. Basic Call procedures allow a PINX to abort a call attempt for unspecified reasons; one such reason could be that a call of higher priority needs the resources.

Similarly, for calls in the release phase, the B-channel is about to become available, and pre-empting it for the priority call is also an implementation specific matter.

If call interruption is possible, the Interrupting PINX may provide notification of impending interruption to users in the established call. If notification of impending interruption is not to be given, interruption shall take place immediately. If notification of impending interruption is to be given, the Interrupting PINX shall send NOTIFY messages to the Adjacent PINXs of the established call. These NOTIFY messages shall use the call references of the established call, and shall contain the notification value "interruptionIsImpending". The Interrupting PINX shall start timer T1 and shall enter state CPI-Impending. Interruption shall occur on expiry of timer T1 in state CPI-Impending.

To interrupt the established call the Interrupting PINX shall send DISCONNECT messages to the Adjacent PINXs of the established call and follow basic call clearing procedures as specified in ECMA-143. These DISCONNECT messages shall use the call references of the established call and shall contain the notification value "interruptionForcedRelease". Cause no. 31 "Normal, unspecified" shall be used. The Interrupting PINX shall enter state CPI-Releasing.

When clearing of the interrupted call has been completed the Interrupting PINX shall continue with the establishment of the priority call using the newly available B-channel, according to the procedures specified in ECMA-143. At the same time the Interrupting PINX shall re-invoke SS-CPI by placing a callInterruptionRequest invoke APDU in the outgoing SETUP message. The content of this APDU shall be the same as the content of the original callInterruptionRequest invoke APDU. The Interrupting PINX shall enter state CPI-Idle.

### NOTE 9

Other supplementary service information associated with the call should also be included in the outgoing SETUP message.

#### 6.8.3.2 Exceptional procedures

If call interruption is not possible (including the case where the protection levels of the established calls on the required inter-PINX link are too high to permit interruption) the priority call shall be released in accordance with the procedures of ECMA-143. Either cause no. 34 "no circuit/channel available" or cause no. 44

"requested circuit/channel not available" shall be used. Alternatively, the Interrupting PINX may take some other implementation dependent action. The Interrupting PINX shall enter state CPI-Idle.

Whilst in state CPI-Impending the Interrupting PINX may receive a message from the Preceding PINX to clear the priority call, according to the procedures specified in ECMA-143. The Interrupting PINX shall stop timer T1, and send NOTIFY messages to the Adjacent PINXs of the established call. These NOTIFY messages shall use the call references of the established call, and shall contain the notification value "interruptionTerminated". The Interrupting PINX shall re-enter state CPI-Idle.

Whilst in state CPI-Impending the Interrupting PINX may receive a message from one of the Adjacent PINXs of the established call to clear the established call. When clearing of the established call has been completed on the inter-PINX link required for the priority call to proceed, the Interrupting PINX shall stop timer T1 and continue with the establishment of the priority call using the newly available B-channel, according to the procedures specified in ECMA-143. At the same time the Interrupting PINX shall re-invoke SS-CPI by placing a callInterruptionRequest invoke APDU in the outgoing SETUP message. The content of this APDU shall be the same as the content of the original callInterruptionRequest invoke APDU. The Interrupting PINX shall re-enter state CPI-Idle.

NOTE 10

Other supplementary service information associated with the call should also be included in the outgoing SETUP message.

Whilst in state CPI-Impending the Interrupting PINX may receive a message from the Adjacent PINX on the required inter-PINX link to clear another call than the established call. When clearing of the other call has been completed on the inter-PINX link required for the priority call to proceed, and provided timer T1 has not yet expired, the Interrupting PINX shall stop timer T1 and send NOTIFY messages to the Adjacent PINXs of the established call. These NOTIFY messages shall use the call references of the established call, and shall contain the notification value "interruptionTerminated". The Interrupting PINX shall then continue with the establishment of the priority call using the newly available B-channel, according to the procedures specified in ECMA-143. At the same time the Interrupting PINX shall re-invoke SS-CPI by placing a callInterruptionRequest invoke APDU in the outgoing SETUP message. The content of this APDU shall be the same as the content of the original callInterruptionRequest invoke APDU. The Interrupting PINX shall enter state CPI-Idle.

NOTE 11

Other supplementary service information associated with the call should also be included in the outgoing SETUP message.

### 6.8.4 Actions at the Terminating PINX

No special actions are required in support of SS-CPI.

### 6.8.5 Actions at the Established call user's PINX

No special actions are required in support of SS-CPI.

### 6.9 SS-CPIP signalling procedures for invocation and operation

Annex B contains some examples of message sequences.

**NOTE 12** 

SS-CPIP may be invoked to "protect" a call against possible interruption by priority calls.

Calls with an associated Call Priority Interruption Protection Level (CPIPL) in which the CPIPL value is greater than 0 are known as "protected calls".

Protected calls may also be priority calls if SS-CPI was invoked at the same time as SS-CPIP.

### 6.9.1 Actions at the Originating PINX

The SDL representation of procedures at the Originating PINX is shown in C.4 of annex C.

#### 6.9.1.1 Normal procedures

To invoke SS-CPIP, the Originating PINX shall send a callProtectionRequest invoke APDU, and re-enter state CPIP-Idle. The APDU shall be sent in the SETUP message that establishes the call. The argument to the

invoke operation shall convey the CPIPL of the calling user. The Originating PINX shall save the protection level of the call for the duration of the call.

NOTE 13

The method by which the value of the CPIPL is assigned is outside the scope of this Standard.

NOTE 14

If SS-CPIP is not invoked in the forward direction, the "saved" protection level will be zero.

On receipt of a CONNECT message containing a callProtectionRequest invoke APDU in which the value of the CPIPL contained therein is higher than that already saved for the call, an Originating Transit PINX shall save the CPIPL value for the duration of the call.

### 6.9.1.2 Exceptional procedures

Not applicable.

#### 6.9.2 Actions at a Transit PINX

The SDL representation of procedures at the Transit PINX is shown in C.5 of annex C.

### 6.9.2.1 Normal procedures

The CPIPL value contained in the callProtectionRequest invoke APDU shall be stored by the Transit PINX for the duration of the call. The callProtectionRequest invoke APDU shall be passed on to the Subsequent PINX.

**NOTE 15** 

If SS-CPIP is not invoked in the forward direction, the "saved" protection level will be zero.

On receipt of a CONNECT message containing a callProtectionRequest invoke APDU in which the value of the CPIPL contained therein is higher than that already saved for the call, a Transit PINX shall save the CPIPL value for the duration of the call.

### 6.9.2.2 Exceptional procedures

Not applicable.

### 6.9.3 Actions at the Terminating PINX

The SDL representation of procedures at the Terminating PINX is shown in C.6 of annex C.

### 6.9.3.1 Normal procedures

On receipt of a SETUP message containing a callProtectionRequest invoke APDU, the Terminating PINX shall save the CPIPL value contained in the callProtectionRequest invoke APDU as the protection level of the call for the duration of the call. The Terminating PINX shall re-enter state CPIP-Idle.

NOTE 16

If SS-CPIP is not invoked in the forward direction, the "saved" protection level will be zero.

To invoke SS-CPIP in the backward direction, the Terminating PINX shall first check the CPIPL associated with the called user.

NOTE 17

The method by which the value of the CPIPL is assigned is outside the scope of this Standard.

If the CPIPL indicates a higher protection level than that already saved for the call, the Terminating PINX shall save the CPIPL value for the duration of the call. The Terminating PINX shall send a callProtectionRequest invoke APDU, and re-enter state CPIP-Idle. The APDU shall be sent in the CONNECT message. The argument to the invoke operation shall convey the CPIPL of the called user.

### 6.9.3.2 Exceptional procedures

If the CPIPL associated with the called user contains a lower protection level than that already saved for the call, the request shall be ignored. The Terminating PINX shall re-enter state CPIP-Idle.

#### 6.10 SS-CPI impact of interworking with public ISDNs

NOTE 18

At the time of publication of this ECMA Standard, no equivalent service has been specified for public ISDNs.

On a call to a PISN from a public ISDN that does not support an equivalent service, the Incoming Gateway PINX may behave as specified in 6.8.1 for an Originating PINX.

On a call from a PISN to a public ISDN that does not support an equivalent service, no special actions are required at the Outgoing Gateway PINX.

If one of the users in the established call is in a public ISDN that does not support an equivalent service, the Gateway PINX shall discard any SS-CPI notification.

NOTE 19

In the case of the "interruptionIsImpending" notification, the Outgoing Gateway PINX may choose to apply an inband tone or announcement towards the user in the established call.

### 6.11 SS-CPIP impact of interworking with public ISDNs

NOTE 20

At the time of publication of this ECMA Standard, no equivalent service has been specified for public ISDNs.

On a call to a PISN from a public ISDN that does not support an equivalent service, the Incoming Gateway PINX may behave as specified in 6.9.1 for an Originating PINX.

On a call from a PISN to a public ISDN that does not support an equivalent service, the Outgoing Gateway PINX shall behave as specified in 6.9.3 for a Terminating PINX.

### 6.12 SS-CPI impact of interworking with non-ISDNs

When interworking with a non-ISDN that does not support an equivalent service, the procedures defined in 6.10 for interworking with a public ISDN that does not support an equivalent service shall apply.

When interworking with a non-ISDN that supports an equivalent service, the two networks may cooperate in the operation of SS-CPI. In this case, either the Originating PINX functionality or the Terminating PINX functionality will be provided in the non-ISDN. Established Call User's PINX functionality may also be provided in the non-ISDN. The Incoming or Outgoing Gateway PINX shall provide conversion between the signalling protocol specified in this Standard and the signalling protocol of the other network. An Incoming Gateway PINX can also behave as an Interrupting PINX.

### 6.13 SS-CPIP impact of interworking with non-ISDNs

When interworking with a non-ISDN that does not support an equivalent service, the procedures defined in 6.11 for interworking with a public ISDN that does not support an equivalent service shall apply.

When interworking with a non-ISDN that supports an equivalent service, the two networks may cooperate in the operation of SS-CPIP. In this case, either the Originating PINX functionality or the Terminating PINX functionality will be provided in the non-ISDN. The Incoming or Outgoing Gateway PINX shall provide conversion between the signalling protocol specified in this Standard and the signalling protocol of the other network.

## 6.14 Protocol interactions between SS-CPI(P) and other supplementary services and ANFs

This clause specifies protocol interactions with other supplementary services and ANFs for which stage 3 standards had been published at the time of publication of this Standard. For interactions with supplementary services and ANFs for which stage 3 standards are published subsequent to the publication of this Standard, see those other stage 3 standards.

NOTE 21

Additional interactions that have no impact on the signalling protocol at the Q reference point can be found in the relevant stage 1 specifications.

#### NOTE 22

Simultaneous conveyance of APDUs for SS-CPI(P) and another supplementary service or ANF in the same message, each in accordance with the requirements of its respective stage 3 standard, does not, on its own, constitute a protocol interaction.

### 6.14.1 Interaction with Calling Name Identification Presentation (SS-CNIP)

No Interaction.

### 6.14.2 Interaction with Connected Name Identification Presentation (SS-CONP)

No interaction.

### 6.14.3 Interaction with Completion of Call to Busy Subscriber (SS-CCBS)

No interaction.

#### 6.14.4 Interaction with Completion of Call on No Reply (SS-CCNR)

No interaction.

#### 6.14.5 Interaction with Call Transfer (SS-CT)

The following interaction shall apply if SS-CT is supported in accordance with ECMA-178.

### 6.14.5.1 Actions at the Transferring PINX for transfer by rerouteing

If the call to be transferred was established as a protected call, the Transferring PINX shall include a callProtectionRequest invoke APDU with the callTransferInitiate invoke APDU in the FACILITY message sent to the Primary PINX. The argument to the callProtectionRequest invoke operation shall convey the higher of the CPIPL values of the established calls.

#### 6.14.5.2 Actions at the Primary PINX for transfer by rerouteing

If a callProtectionRequest invoke APDU is received together with the callTransferInitiate invoke APDU from the Transferring PINX, SS-CPIP shall also be invoked for the establishment of the new connection using the CPIPL value contained in the received callProtectionRequest invoke APDU.

#### 6.14.5.3 Actions at the Transferring PINX for transfer by join

At the Transferring PINX the call resulting from transfer by join (the transferred call) shall assume the highest of the protection levels of the two calls being joined. This value shall be sent to both ends of the call in a callProtectionRequest invoke APDU.

#### 6.14.5.4 Actions at the Primary and Secondary PINXs for transfer by join

If a callProtectionRequest invoke APDU containing a CPIPL value higher than that already saved for the call is received together with the callTransferComplete invoke APDU from the Transferring PINX, a Primary / Secondary PINX shall save the CPIPL value for the duration of the call.

#### 6.14.6 Interaction with Call Forwarding Unconditional (SS-CFU)

The following interaction shall apply if SS-CFU is supported in accordance with ECMA-174.

#### 6.14.6.1 Actions at the Rerouteing PINX

On receiving a callRerouting invoke APDU, the Rerouteing PINX shall include in the SETUP message to the Diverted-to PINX any callInterruptionRequest invoke APDU or callProtectionRequest invoke APDU that has been sent in the original SETUP message.

#### 6.14.7 Interaction with Call Forwarding Busy (SS-CFB)

The interaction specified in 6.14.6 above shall apply if SS-CFB is supported in accordance with ECMA-174.

### 6.14.8 Interaction with Call Forwarding No Reply (SS-CFNR)

The interaction specified in 6.14.6 above shall apply if SS-CFNR is supported in accordance with ECMA-174.

### 6.14.9 Interaction with Call Deflection (SS-CD)

The interaction specified in 6.14.6 above shall apply if SS-CD is supported in accordance with ECMA-174.

### 6.14.10 Interaction with Path Replacement (ANF-PR)

The following interaction shall apply if ANF-PR is supported in accordance with ECMA-176.

#### 6.14.10.1 Actions at the Requesting PINX

If the call to be rerouted was established as a protected call, the Requesting PINX shall include a callProtectionRequest invoke APDU with the pathReplacePropose invoke APDU in the FACILITY message sent to the Cooperating PINX. The argument to the callProtectionRequest invoke operation shall convey the CPIPL of the established call.

#### 6.14.10.2 Actions at the Cooperating PINX

If a callProtectionRequest invoke APDU is received together with the pathReplacePropose invoke APDU from the Requesting PINX, SS-CPIP shall also be invoked for the establishment of the new connection.

#### 6.14.11 Interaction with Call Offer (SS-CO)

No interaction.

### 6.14.12 Interaction with Call Intrusion (SS-CI)

No interaction.

NOTE 23

SS-CI may be used in conjunction with SS-CPI to provide for intrusion if a called user busy condition is determined.

### 6.14.13 Interaction with Do not Disturb (SS-DND)

No interaction.

#### 6.14.14 Interaction with Do not Disturb Override (SS-DNDO)

No interaction.

#### 6.14.15 Interaction with Advice of Charge (SS-AOC)

No interaction.

### 6.14.16 Interaction with Recall (SS-RE)

No interaction.

### 6.14.17 Interaction with Call Interception (ANF-CINT)

The following interaction shall apply if ANF-CINT is supported in accordance with ECMA-221.

### 6.14.17.1 Actions at the Intercepting PINX

If it has been invoked, SS-CPI shall take precedence over ANF-CINT when a network congestion condition is encountered i.e., neither interception immediate nor interception delayed shall be invoked.

If ANF-CINT is invoked (i.e., for a reason other than network congestion) the Intercepting PINX shall include any callInterrruptionRequest invoke and / or callProtectionRequest invoke APDU contained in the original call in the call to the Intercepted-To PINX.

#### 6.14.18 Interaction with Transit Counter (ANF-TC)

No interaction.

### 6.14.19 Interaction with Cordless Terminal Location Registration (SS-CTLR)

No interaction.

### 6.14.20 Interaction with Cordless Terminal Incoming Call (ANF-CTMI)

The following interaction shall apply if SS-CTMI is supported in accordance with ECMA-215.

### 6.14.20.1 Actions at the Rerouteing PINX

On receiving a ctmiDivert invoke APDU, the Rerouteing PINX shall include in the SETUP message sent to the Visitor PINX any callInterruptionRequest invoke APDU or callProtectionRequest invoke APDU accompanying the ctmiDivert invoke APDU.

### 6.14.20.2 Actions at the CTMI-detect PINX

If the incoming call for which ANF-CTMI is to be invoked contains a callInterruptionRequest invoke APDU or a callProtectionRequest invoke APDU, the CTMI-detect PINX shall include these APDUs with the ctmiDivert invoke APDU in the FACILITY message sent to the Rerouteing PINX.

#### 6.14.21 Interaction with Cordless Terminal Outgoing Call (ANF-CTMO)

No interaction.

### 6.14.22 Interaction with Cordless Terminal Authentication of a CTM user (SS-CTAT)

No interaction.

### 6.14.23 Interaction with Cordless Terminal Authentication of a PISN (SS-CTAN)

No interaction.

#### 6.14.24 Interaction with Message Waiting Indication (SS-MWI)

No interaction.

### 6.14.25 Interaction with Common Information (ANF-CMN)

No interaction.

### 6.15 SS-CPI parameter values (timers)

#### 6.15.1 Timer T1

Timer T1 shall operate at the Interrupting PINX during state CPI-Impending. Its purpose is to provide a short delay between the established call users receiving notification of impending interruption and interruption actually taking place.

Timer T1 shall have a value in the range 1-10 s.

#### Annex A

(normative)

### Protocol Implementation Conformance Statement (PICS) Proforma

### A.1 Introduction

The supplier of a protocol implementation which is claimed to conform to this ECMA Standard shall complete the following Protocol Implementation Conformance Statement (PICS) proforma.

A completed PICS proforma is the PICS for the implementation in question. The PICS is a statement of which capabilities and options of the protocol have been implemented. The PICS can have a number of uses, including use:

- by the protocol implementor, as a check list to reduce the risk of failure to conform to the Standard through oversight;
- by the supplier and acquirer, or potential acquirer, of the implementation, as a detailed indication of the capabilities of the implementation, stated relative to the common basis for understanding provided by the Standard's PICS proforma;
- by the user or potential user of the implementation, as a basis for initially checking the possibility of interworking with another implementation; while interworking can never be guaranteed, failure to interwork can often be predicted from incompatible PICSs;
- by a protocol tester, as the basis for selecting appropriate tests against which to assess the claim for conformance of the implementation.

### A.2 Instructions for completing the PICS proforma

### A.2.1 General structure of the PICS proforma

The PICS proforma is a fixed format questionnaire divided into sub-clauses each containing a group of individual items. Each item is identified by an item number, the name of the item (question to be answered), and the reference(s) to the clause(s) that specifies (specify) the item in the main body of this Standard.

The Status column indicates whether an item is applicable and if so whether support is mandatory or optional. The following terms are used:

m	mandatory (the capability is required for conformance to the protocol);			
О	optional (the capability is not required for conformance to the protocol, but if the capability is implemented it is required to conform to the protocol specifications);			
o. <n></n>	optional, but support of at least one of the group of options labelled by the same numeral <n> is required;</n>			
X	prohibited;			
c. <cond></cond>	conditional requirement, depending on support for the item or items listed in condition <cond>;</cond>			
<item>:m</item>	simple conditional requirement, the capability being mandatory if item number <item> is supported, otherwise not applicable;</item>			

<item>:0 simple conditional requirement, the capability being optional if item number <item> is supported, otherwise not applicable.

Answers to the questionnaire items are to be provided either in the Support column, by simply marking an answer to indicate a restricted choice (Yes or No), or in the Not Applicable (N/A) column.

#### A.2.2 Additional information

Items of Additional information allow a supplier to provide further information intended to assist the interpretation of the PICS. It is not intended or expected that a large quantity will be supplied, and a PICS can be considered complete without any such information. Examples might be an outline of the ways in which a (single) implementation can be set up to operate in a variety of environments and configurations.

References to items of Additional information may be entered next to any answer in the questionnaire, and may be included in items of Exception information.

### A.2.3 Exception information

It may occasionally happen that a supplier will wish to answer an item with mandatory or prohibited status (after any conditions have been applied) in a way that conflicts with the indicated requirement. No pre-printed answer will be found in the Support column for this. Instead, the supplier is required to write into the Support column an x.<i>reference to an item of Exception information, and to provide the appropriate rationale in the Exception item itself.

An implementation for which an Exception item is required in this way does not conform to this Standard. A possible reason for the situation described above is that a defect in the Standard has been reported, a correction for which is expected to change the requirement not met by the implementation.

# A.3 PICS proforma for ECMA-264

# A.3.1 Implementation identification

Supplier	
Contact point for queries about the PICS	
Implementation Name(s) and Version(s)	
Other information necessary for full identification, e.g. Name(s) and Version(s) for machines and/or operating systems; system name(s)	

Only the first three items are required for all implementations; other information may be completed as appropriate in meeting the requirement for full identification.

The terms Name and Version should be interpreted appropriately to correspond with a supplier's terminology (e.g. Type, Series, Model).

# A.3.2 Protocol summary

Protocol version	1.0
Addenda implemented (if applicable)	
Amendments implemented	
Have any exception items been required (see A.2.3)?	No [] Yes [] (The answer Yes means that the implementation does not conform to this Standard)
Date of Statement	
·	

# A.3.3 General

Item	Question/feature	Reference	Status	N/A	Support
A1	Support of SS-CPI		0.1		Yes [ ] No [ ]
A2	Support of SS-CPIP		0.1		Yes [ ] No [ ]
A3	Support of SS-CPI in Originating PINX	6.8.1	A1:o.2	[]	Yes [ ] No [ ]
A4	Support of SS-CPI in Transit PINX	6.8.2	A1:o.2	[]	Yes [ ] No [ ]
A5	Support of SS-CPI in Interrupting PINX	6.8.3	A1:m	[]	m: Yes []
A6	Support of SS-CPIP in Originating PINX	6.9.1	A2:o.3	[]	Yes [ ] No [ ]
A7	Support of SS-CPIP in Transit PINX	6.9.2	A2:o.3	[]	Yes [ ] No [ ]
A8	Support of SS-CPIP in Terminating PINX	6.9.3	A2:o.3	[]	Yes [ ] No [ ]
A9	SS-CPI behaviour as Incoming Gateway when interworking with public ISDN	6.10	A1:o	[]	Yes [ ] No [ ]
A10	SS-CPI behaviour as Incoming Gateway when interworking with non-ISDNs	6.12	A1:o	[]	Yes [ ] No [ ]
A11	SS-CPI behaviour as Outgoing Gateway when interworking with non-ISDNs	6.12	A1:o	[]	Yes [ ] No [ ]
A12	SS-CPIP behaviour as Incoming Gateway when interworking with public ISDN	6.11	A2:0	[]	Yes [] No []
A13	SS-CPIP behaviour as Outgoing Gateway when interworking with public ISDN	6.11	A2:0	[]	Yes [] No []
A14	SS-CPIP behaviour as Incoming Gateway when interworking with non- ISDNs	6.13	A2:0	[]	Yes [] No []
A15	SS-CPIP behaviour as Outgoing Gateway when interworking with non- ISDNs	6.13	A2:0	[]	Yes [] No []

# A.3.4 Procedures

Item	Question/feature	Reference	Status	N/A	Support
B1	Support of relevant ECMA-143 and ECMA-165 procedures	6.2.1, 6.2.2, 6.2.3, 6.2.4, 6.2.5	m		Yes [ ]
B2	SS-CPI procedures in Originating PINX	6.8.1	A3:m	[]	m: Yes []
В3	SS-CPI procedures in Transit PINX	6.8.2	A4:m	[]	m: Yes []
B4	SS-CPI procedures in Interrupting PINX	6.8.3	A5:m	[]	m: Yes []
B5	Notification of interruption impending in Interrupting PINX	6.8.3	A5:o	[]	Yes[] No[]
В6	SS-CPIP procedures in Originating PINX	6.9.1	A6:m	[]	m: Yes []
В7	SS-CPIP procedures in Transit PINX	6.9.2	A7:m	[]	m: Yes []
B8	SS-CPIP procedures in Terminating PINX - forward direction	6.9.3	A8:m	[]	m: Yes []
В9	SS-CPIP procedures in Terminating PINX - backward direction	6.9.3	A8:o	[]	Yes[] No[]

# A.3.5 Coding

Item	Question/feature	Reference	Status	N/A	Support
C1	Sending of callInterruptionRequest invoke APDU in Originating PINX	6.3.1	A3:m	[]	m: Yes []
C2	Receipt of callInterruptionRequest invoke APDU in Transit PINX	6.3.1	A4:m	[]	m: Yes []
C3	Sending of callInterruptionRequest invoke APDU in Transit PINX	6.3.1	A4:m	[]	m: Yes []
C4	Sending of interruptionIsImpending notification in Interrupting PINX	6.3.1	B5:m	[]	m: Yes []
C5	Sending of interruptionTerminated notification in Interrupting PINX	6.3.1	B5:m	[]	m: Yes []
C6	Sending of interruptionForcedRelease notification in Interrupting PINX	6.3.1	A5:m	[]	m: Yes []
C7	Sending of callInterruptionRequest invoke APDU in Interrupting PINX	6.3.1	A5:m	[]	m: Yes []
C8	Sending and receipt of callProtectionRequest invoke APDU in Originating PINX	6.3.1	A6:m	[]	m: Yes []
С9	Sending and receipt of callProtectionRequest invoke APDU in Transit PINX	6.3.1	A7:m	[]	m: Yes []
C10	Sending of callProtectionRequest invoke APDU in Terminating PINX	6.3.1	B9:m	[]	m: Yes []
C11	Receipt of callProtectionRequest invoke APDU in Terminating PINX	6.3.1	B8:m	[]	m: Yes []

# A.3.6 Timers

Item	Question/feature	Reference	Status	N/A	Support
D1	Support of timer T1	6.15.1	B5:m	[]	m: Yes [] Value []

### A.3.7 Interaction with Call Transfer (SS-CT)

Item	Question/feature	Reference	Status	N/A	Support
E1	Support of SS-CT (transfer by join)		0		Yes [ ] No [ ]
E2	Support of SS-CT (transfer by rerouteing)		0		Yes [ ] No [ ]
Е3	Interactions between SS-CT by rerouteing and SS-CPIP for initiation of call transfer by Transferring PINX	6.14.5.1	c.1	[]	m: Yes []
E4	Interactions between SS-CT by rerouteing and SS-CPIP for establishment of new connection by Primary PINX	6.14.5.2	c.1	[]	m: Yes []
E5	Interactions between SS-CT by join and SS-CPIP	6.14.5.3	c.2	[]	m: Yes []

c.1: if (A2 and E2) then mandatory, else N/A

c.2: if (A2 and E1) then mandatory, else N/A

### A.3.8 Interactions with Call Forwarding Unconditional (SS-CFU)

Item	Question/feature	Reference	Status	N/A	Support
F1	Support of SS-CFU (Rerouteing PINX)		0		Yes [ ] No [ ]
F2	Interactions at Rerouteing PINX	6.14.6	F1:m	[]	m: Yes []

# A.3.9 Interactions with Call Forwarding Busy (SS-CFB)

Item	Question/feature	Reference	Status	N/A	Support
G1	Support of SS-CFB (Rerouteing PINX)		0		Yes [ ] No [ ]
G2	Interactions at Rerouteing PINX	6.14.7	G1:m	[]	m: Yes []

### A.3.10 Interactions with Call Forwarding No Reply (SS-CFNR)

Item	Question/feature	Reference	Status	N/A	Support
H1	Support of SS-CFNR (Rerouteing PINX)		0		Yes [ ] No [ ]
H2	Interactions at Rerouteing PINX	6.14.8	H1:m	[]	m: Yes []

### A.3.11 Interactions with Call Deflection (SS-CD)

Item	Question/feature	Reference	Status	N/A	Support
I1	Support of SS-CD (Rerouteing PINX)		0		Yes [ ] No [ ]
I2	Interactions at Rerouteing PINX	6.14.9	I1:m	[]	m: Yes []

# A.3.12 Interactions with Path Replacement (ANF-PR)

Item	Question/feature	Reference	Status	N/A	Support
J1	Support of ANF-PR (Requesting PINX)		0		Yes [ ] No [ ]
J2	Support of ANF-PR (Cooperating PINX)		0		Yes [ ] No [ ]
J3	Interactions between ANF-PR and SS-CPIP for initiation of path replacement by Requesting PINX	6.14.10.1	c.1	[]	m: Yes []
J4	Interactions between ANF-PR and SS-CPIP for establishment of new connection by Cooperating PINX	6.14.10.2	c.2	[]	m: Yes []

c.1: if (A2 and J1) then mandatory, else N/A.

c.2: if (A2 and J2) then mandatory, else N/A.

# A.3.13 Interaction with Call Interception (ANF-CINT)

Item	Question/feature	Reference	Status	N/A	Support
K1	Support of SS-CINT		0		Yes [ ] No [ ]
K2	Interaction between SS-CINT at the Intercepting PINX and SS-CPI(P) at an Originating PINX	6.14.17.1	K1:m	[]	m: Yes []
К3	Interaction between SS-CINT at the Intercepting PINX and SS-CPI(P) at a Transit PINX	6.14.17.1	K1:m	[]	m: Yes []

# A.3.14 Interaction with Cordless Terminal Incoming Call (ANF-CTMI)

Item	Question/feature	Reference	Status	N/A	Support
L1	Support of ANF-CTMI		0		Yes [] No []
L2	Interactions between ANF-CTMI and SS-CPI(P) for initiation of CTMI diversion by Rerouteing PINX	6.14.20.1	L1:m	[]	m: Yes []
L3	Interactions between ANF-CTMI and SS-CPI(P) at CTMI-detect PINX	6.14.20.2	L1:m	[]	m: Yes []

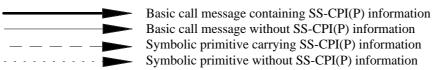
#### Annex B

(informative)

## Examples of message sequences

This annex describes some typical message flows for SS-CPI and SS-CPIP. The following conventions are used in the figures of this annex.

1 The following notation is used:



xxx.inv

Invoke APDU for operation xxx

- 2 The figures show messages exchanged via Protocol Control between PINXs involved in SS-CPI(P). Only messages relevant to SS-CPI(P) are shown.
- 3 Only the relevant information content (e.g. remote operation APDUs, notification information elements) is listed below each message name. The Facility and Notification indicator information elements containing remote operation APDUs and notifications are not explicitly shown. Information with no impact on SS-CPI(P) is not shown.
- 4 Some interactions with users are included in the form of symbolic primitives. The actual protocol at the terminal equipment interface is outside the scope of this Standard.
- 5 The examples assume en-bloc sending.
- 6 The following abbreviations are used:

clear.Request Request to clear the call cpiRequest callInterruptionRequest callProtectionRequest cpi.request SS-CPI request cpip.request SS-CPIP request setup.ind Incoming call indication interruptionIsImpending SS-CPI is impending

interruptionForcedRelease SS-CPI forced release has occurred

interruptionTerminated SS-CPI has been terminated

### B.1 Example message sequence for normal operation of SS-CPI without notification

In this example users in the established call are forced release without being notified that the interruption is taking place. The interruption results in the establishment of a new call using resources made available after the interruption.

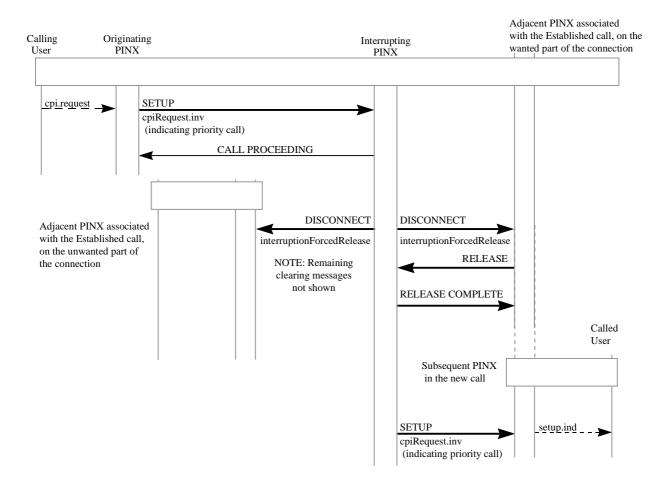


Figure B.1 - Message sequence for normal operation of SS-CPI without notification

#### B.2 Example message sequence for normal operation of SS-CPI with notification

In this example users in the established call notified of the impending interruption before being forced released. The interruption results in the establishment of a new call using resources made available after the interruption.

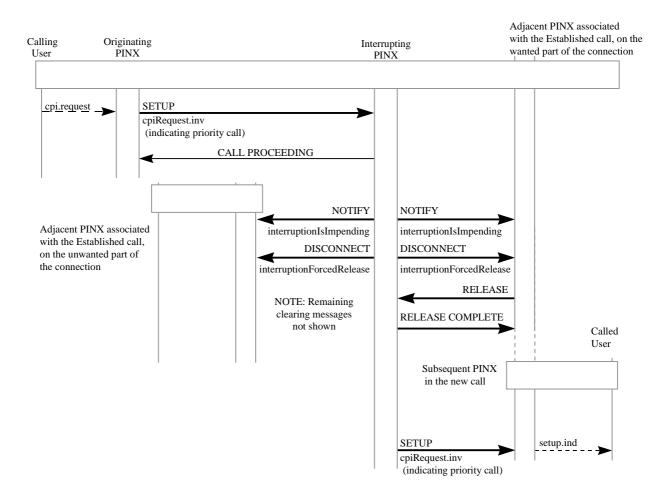


Figure B.2 - Message sequence for normal operation of SS-CPI with notification

# B.3 Example message sequence for abandoned invocation of SS-CPI

In this example the request for SS-CPI is subsequently followed by a request to clear the call. Users in the call selected for interruption, previously notified that interruption is impending, are notified that the interruption has been terminated.

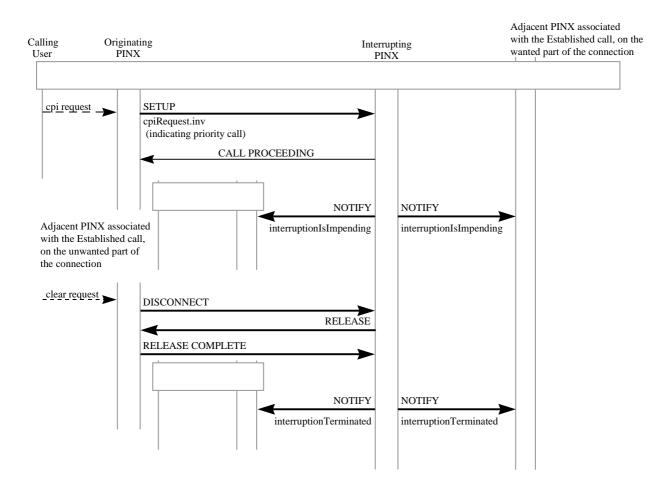


Figure B.3 - Message sequence for unsuccessful invocation of SS-CPI

# B.4 Example message sequence for successful invocation of SS-CPIP

In this example the request for SS-CPIP made by the calling user is subsequently followed by a request for SS-CPIP from the called user.

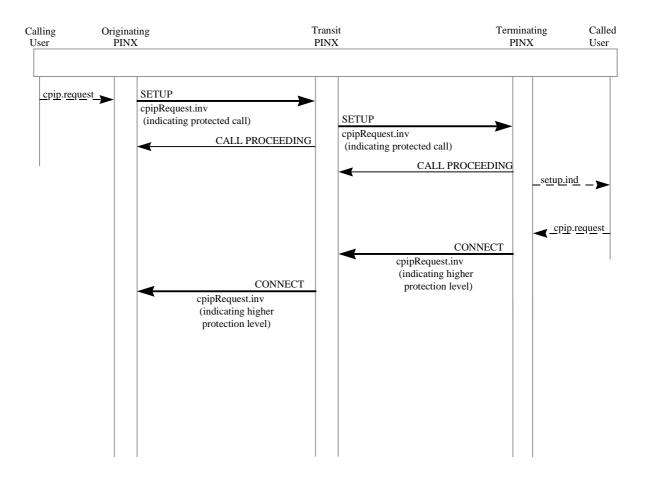


Figure B.4 - Message sequence for successful invocation of SS-CPIP

#### Annex C

(informative)

# Specification and Description Language (SDL) representation of procedures

The diagrams in this annex use the Specification and Description Language defined in ITU-T Rec. Z.100 (1993).

Each diagram represents the behaviour of an SS-CPI or SS-CPIP Supplementary Service Control entity at a particular type of PINX. In accordance with the protocol model described in ECMA-165, the Supplementary Service Control entity uses, via Coordination Functions, the services of Generic Functional Procedures Control and Basic Call Control.

Where an output symbol represents a primitive to the Coordination Functions, and that primitive results in a message being sent, the output symbol bears the name of the message and any remote APDU(s) or notification(s) contained in that message. In the case of a message specified in ECMA-143, basic call actions associated with the sending of that message are deemed to occur.

Where an input symbol represents a primitive from the Coordination Functions, and that primitive is the result of a message being received, the input symbol bears the name of the message and any remote operations APDU(s) or notification(s) contained in that message. In the case of a message specified in ECMA-143, basic call actions associated with the receipt of that message are deemed to have occurred.

The following abbreviations are used:

.inv Request invoke APDU
callInt.Req callInterruptionRequest
callProt.Req callInterruptionRequest
cpiPL cpiProtectionLevel
cpiCL cpiCapabilityLevel

# C.1 SDL representation of SS-CPI at the Originating PINX

Figure C.1 shows the behaviour of an SS-CPI entity within the Originating PINX.

Input signals from the left represent primitives from the user, or an entity acting on behalf of the user.

Output signals to the right represent primitives from the coordination functions in respect of messages sent.

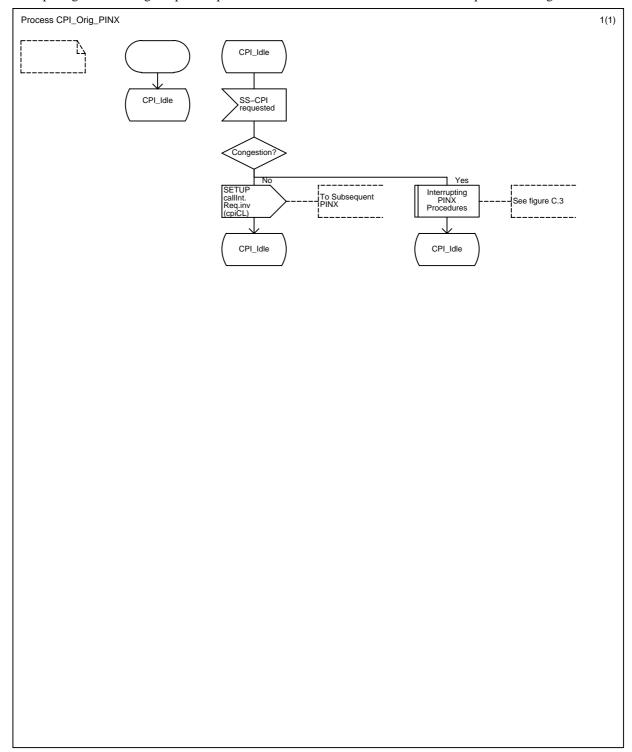


Figure C.1 (sheet 1 of 1) - Originating PINX SDL (SS-CPI)

# C.2 SDL representation of SS-CPI at the Transit PINX

Figure C.2 shows the behaviour of an SS-CPI entity within the Transit PINX.

Input signals from the left represent primitives from the coordination functions in respect of messages received from the Preceding PINX.

Output signals to the right represent primitives to the coordination functions in respect of messages sent to the Subsequent PINX.

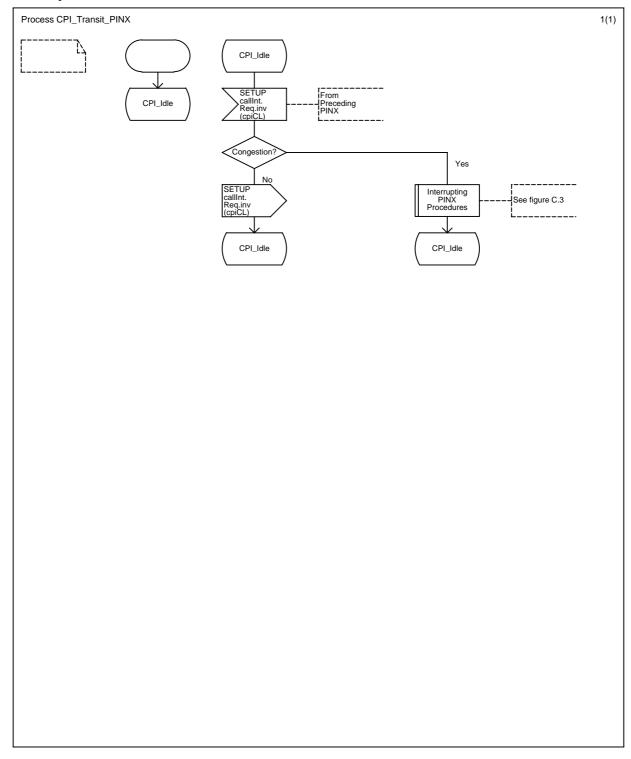


Figure C.2 (sheet 1 of 1) - Transit PINX SDL (SS-CPI)

# C.3 SDL representation of SS-CPI at the Interrupting PINX

Figure C.3 shows the behaviour of an SS-CPI entity within the Interrupting PINX.

Output signals to the left represent primitives to the coordination functions in respect of messages sent to the Preceding PINX. Output signals to the right represent primitives to the coordination functions in respect of messages sent to the Subsequent PINX and to the Adjacent PINXs. Timer expiry, clearing of the interrupting call, and release in respect of the established call or any other call on the required inter-PINX link are indicated by input signals from the right.

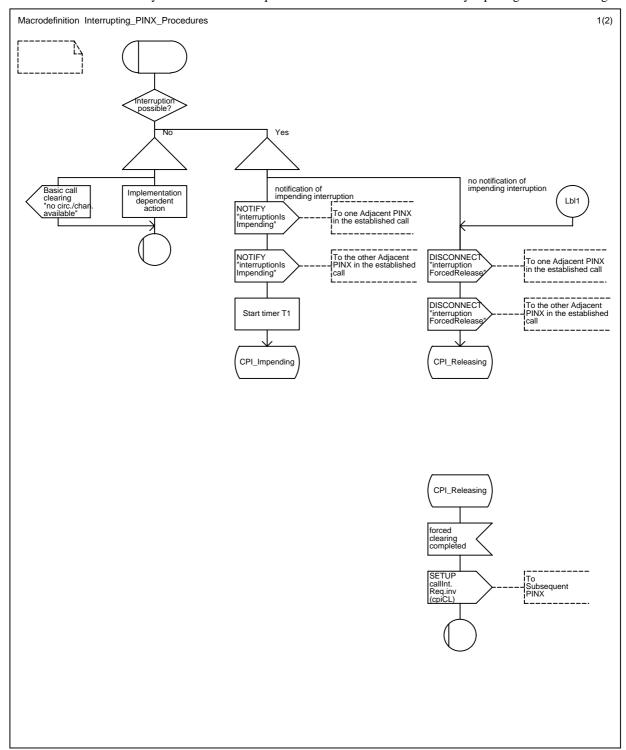


Figure C.3 (sheet 1 of 2) - Interrupting PINX SDL (SS-CPI)

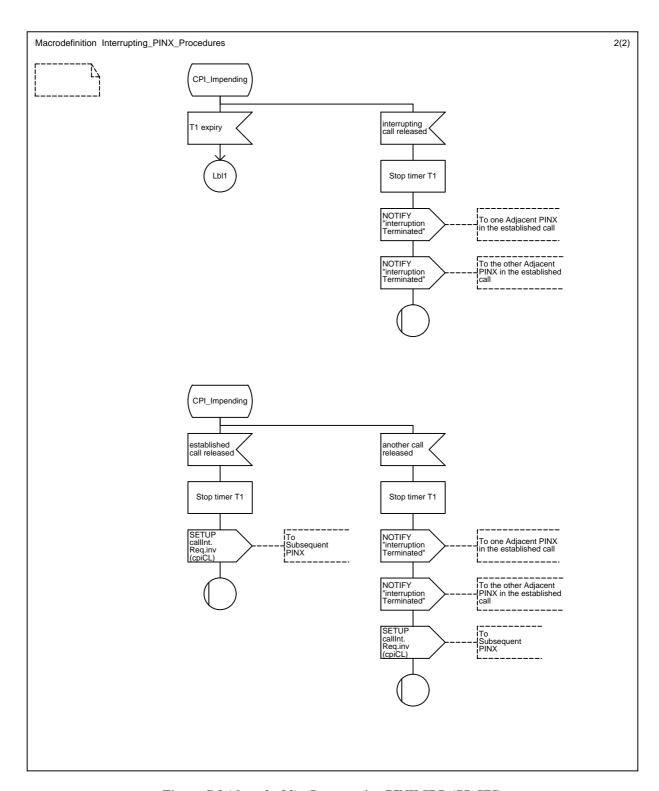


Figure C.3 (sheet 2 of 2) - Interrupting PINX SDL (SS-CPI)

# C.4 SS-CPIP at the Originating PINX

Figure C.4 shows the behaviour of an SS-CPIP entity within the Originating PINX.

Input signals from the left represent primitives from the user, or an entity acting on behalf of the user.

Input signals from the right represent primitives from the coordination functions in respect of messages received from the Subsequent PINX. Output signals to the right represent primitives to the coordination functions in respect of messages sent to the Subsequent PINX.

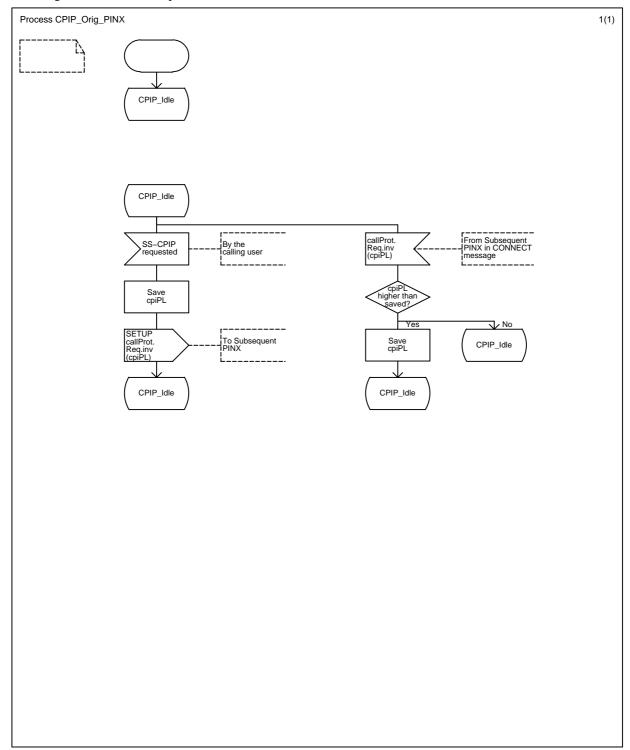


Figure C.4 (sheet 1 of 1) - Originating PINX SDL (SS-CPIP)

#### C.5 SS-CPIP at the Transit PINX

Figure C.5 shows the behaviour of an SS-CPIP entity within the Transit PINX.

Input signals from the left represent primitives from the coordination functions in respect of messages received from the Preceding PINX. Output signals to the left represent primitives to the coordination functions in respect of messages sent to the Preceding PINX.

Output signals to the right represent primitives to the coordination functions in respect of messages sent to the Subsequent PINX. Input signals from the right represent primitives from the coordination functions in respect of messages received from the Subsequent PINX.

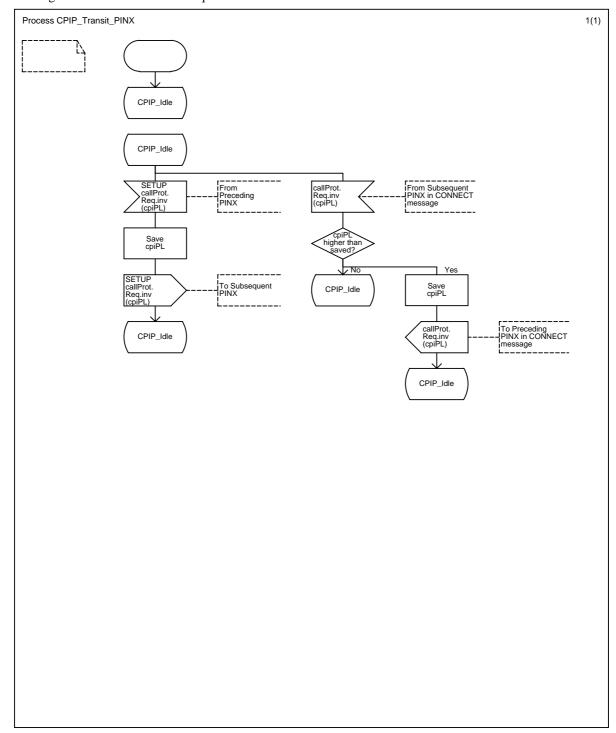


Figure C.5 (sheet 1 of 1) - Transit PINX SDL (SS-CPIP)

# C.6 SS-CPIP at the Terminating PINX

Figure C.6 shows the behaviour of an SS-CPIP entity within the Terminating PINX.

Input signals from the left represent primitives from the coordination functions in respect of messages received from the Preceding PINX. Output signals to the left represent primitives to the coordination functions in respect of messages sent to the Preceding PINX.

Input signals from the right represent primitives from the called user, or an entity acting on behalf of the called user.

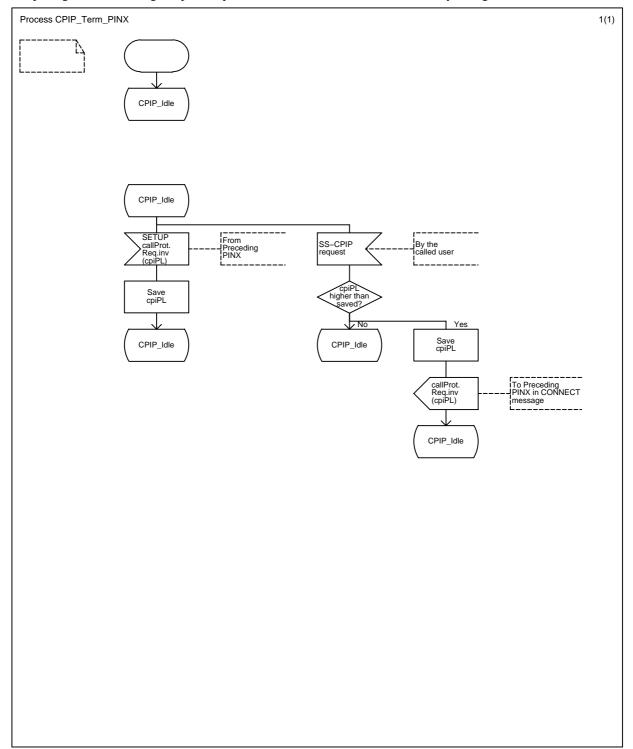


Figure C.6 (sheet 1 of 1) - Terminating PINX SDL (SS-CPIP)





Printed copies can be ordered from:

**ECMA** 114 Rue du Rhône CH-1204 Geneva Switzerland

Fax: +41 22 849.60.01 Internet: documents@ecma.ch

Files can be downloaded from our FTP site, **ftp.ecma.ch**, logging in as **anonymous** and giving your E-mail address as **password**. This Standard is available from library **ECMA-ST** as a compacted, self-expanding file in MSWord 6.0 format (file E264-DOC.EXE) and as an Acrobat PDF file (file E264-PDF.PDF). File E264-EXP.TXT gives a short presentation of the Standard.

Our web site, http://www.ecma.ch, gives full information on ECMA, ECMA activities, ECMA Standards and Technical Reports.

# **ECMA**

114 Rue du Rhône CH-1204 Geneva Switzerland

This Standard ECMA-264 is available free of charge in printed form and as a file.

See inside cover page for instructions